

Sustainable investment means an investment in an economic activity that contributes to an environmental or social objective, provided that the investment does not significantly harm any environmental or social objective and that the investee companies follow good governance practices.

The **EU Taxonomy** is a classification system laid down in Regulation (EU) 2020/852, establishing a list of environmentally sustainable economic activities. That Regulation does not include a list of socially sustainable economic activities. Sustainable investments with an environmental objective might be aligned with the Taxonomy or not.

Product name:

Global Sustainability High Profitability Fund

Legal entity identifier:

213800DZH1INST1FQT21

Environmental and/or social characteristics

| Did | this financial product have a sustainable investment objective? | | | |
|-----|--|----|----------------------------|--|
| •• | Yes | •• | X | No |
| | It made sustainable investments with an environmental objective:% in economic activities that qualify as environmentally sustainable under the EU Taxonomy in economic activities that do not qualify as environmentally sustainable under the EU Taxonomy | X | cha as i it h inv | romoted Environmental/Social (E/S) aracteristics and while it did not have its objective a sustainable investment, and a proportion of 0.28% of sustainable estments with an environmental objective in economic activities that qualify as environmentally sustainable under the EU Taxonomy with an environmental objective in economic activities that do not qualify as environmentally sustainable under the EU Taxonomy with a social objective |
| | It made sustainable investments with a social objective:% | | | romoted E/S characteristics, but did not ke any sustainable investments |



To what extent were the environmental and/or social characteristics promoted by this financial product met?

The fund attained the following E/S characteristics:

- 1. Lower exposure to companies with high **greenhouse gas emissions**: The fund reduced its weighted average **carbon intensity** exposure relative to the fund's eligible market universe by at least 50%
- 2. Lower exposure to companies owning **coal**, **oil and gas reserves**: The fund reduced its weighted average **potential emissions from reserves** exposure relative to the fund's eligible market universe by at least 75%
- 3. Exclusion of companies with **adverse environmental impacts** through material involvement in business activities related to palm oil, factory farming or coal
- 4. Exclusion of companies with adverse social impacts through material involvement in business activities related to adult entertainment, alcohol, gambling, tobacco, civilian firearms, controversial weapons (e.g. cluster munitions, anti-personnel mines, chemical and biological weapons or depleted uranium ammunition and armour), nuclear weapons or private prisons
- 5. Exclusion of companies identified as operating in a manner inconsistent with responsible business conduct standards, such as those defined by the UN Global Compact Principles and the OECD Guidelines for Multinational Enterprises, because of material involvement in severe controversies related to the environment (e.g. land use and biodiversity, toxic spills and releases, operational waste or water management), society (e.g. child labour or human rights) or corporate governance (e.g. corruption or fraud)

Financial Year 2024 1 / 7

Sustainability

how the

attained.

indicators measure

environmental or social characteristics promoted by the financial product are



Additionally, the fund held a low proportion of sustainable investments with an environmental objective that qualify as environmentally sustainable under the EU Taxonomy ('climate change mitigation') due to its broad diversification across companies and sectors.¹

Details on the promoted E/S characteristics and further sustainability-related disclosures are available at www.dimensional.com/SFDR.

How did the sustainability indicators perform?

The sustainability indicators are monitored on a regular basis to ensure that the E/S characteristics are maintained throughout the fund's lifecycle. As at 30 November 2024, the indicators were as follows:

| Sustainability indicator | | Fund ² | Market ³ | Relative |
|--|--|-------------------|---------------------|----------|
| Carbon intensity (weighted average, in tons CO₂e / \$m sales) | | 16 | 86 | -81% |
| Potential emissions from reserves (weighted average, in megatons CO ₂) | | _ | 80 | -100% |
| | Environmentally adverse activity involvement | _ | 1.1% | |
| Exclusions (weight) | Socially adverse activity involvement | _ | 4.2% | |
| | Business conduct controversy involvement | 1 | 1.4% | |

Companies where carbon intensity data is not available are assigned a sector average. Companies where potential emissions from reserves data is not available are assigned zero emissions. Exclusion criteria are implemented to avoid the purchase of companies with material involvement in the screened business activities and controversies. Should existing holdings, compliant at the time of purchase, subsequently become involved, they will be divested within a reasonable period considering turnover, liquidity and associated trading costs. More information about the methodologies and limitations of the sustainability indicators are included in the fund's website disclosure available at www.dimensional.com/SFDR.

...and compared to previous periods?

What were the objectives of the sustainable investments that the financial product partially made and how did the sustainable investment contribute to such objectives?

The Investment Manager considered the proportion of a portfolio company's disclosed EU taxonomyaligned economic activities as a sustainable investment. As such, all sustainable investments were aligned with the EU taxonomy and therefore contributed to an environmental objective as stated above.

Financial Year 2024 2 / 7

^{1.} Proportions of taxonomy alignment that amount to 0 basis points when rounded were disregarded in this periodic report.

^{2.} Generally reflects the *financial assets at fair value through profit or loss* (the *total investments*) of the fund. Other remaining assets, such as cash and cash equivalents, are not considered in the table and are further outlined below. Holdings data is derived from the Investment Manager's Investment Book of Record.

^{3.} Represents the fund's eligible market universe, which is a list of securities eligible for the fund prior to the application of the fund's investment strategy, weighted according to their market capitalisation. The list generally consists of a broad and diverse group of high profitability stocks among larger companies traded in approved countries as defined in the Prospectus of the fund.



How did the sustainable investments that the financial product partially made not cause significant harm to any environmental or social sustainable investment objective?

How were the indicators for adverse impacts on sustainability factors taken into account?

The Investment Manager only considered EU taxonomy-aligned investments as sustainable investments. A company must take into account adverse impacts on sustainability factors when disclosing EU taxonomy-aligned economic activities.

Were sustainable investments aligned with the OECD Guidelines for Multinational Enterprises and the UN Guiding Principles on Business and Human Rights? Details:

Yes. A company must be aligned with the OECD Guidelines for Multinational Enterprises and the UN Guiding Principles on Business and Human Rights when disclosing EU taxonomy-aligned economic activities.

The EU Taxonomy sets out a "do no significant harm" principle by which Taxonomy-aligned investments should not significantly harm EU Taxonomy objectives and is accompanied by specific EU criteria.

The "do no significant harm" principle applies only to those investments underlying the financial product that take into account the EU criteria for environmentally sustainable economic activities. The investments underlying the remaining portion of this financial product do not take into account the EU criteria for environmentally sustainable economic activities.

Any other sustainable investments must also not significantly harm any environmental or social objectives.



How did this financial product consider principal adverse impacts on sustainability factors?

As at 30 November 2024, the fund considered the following principal adverse impacts on sustainability factors (PAIs) as outlined in the Sustainable Finance Disclosure Regulation (SFDR):

| | PAI category | PAI | Actions taken |
|--|--------------------------------------|--|---|
| | Greenhouse gas emissions (GHG) | GHG emissions ¹ | |
| | | Carbon footprint ¹ | Reduced carbon intensity and potential emissions |
| | | GHG (emissions) intensity of investee companies ¹ | from reserves exposure as outlined above. |
| | | Exposure to companies active in the fossil fuel sector ² | |
| | Biodiversity, water, waste | Activities negatively affecting biodiversity-sensitive areas | Exclusion of companies identified as operating in a manner inconsistent with responsible business |
| | | Emissions to water | conduct standards as outlined above. |
| | | Hazardous and radioactive waste | Additionally, if a company's business conduct is |
| | Social and employee matters | Violations of United Nations Global Compact (UNGC) Principles and Organisation for Economic Cooperation and Development (OECD) Guidelines for Multinational Enterprises | identified to be inconsistent with the responsible business conduct standards, but not to the extent that the concern merits an exclusion, then the Investment Manager may halt additional investment in the company and seek further review within its Investment Stewardship Group. |
| | | Exposure to controversial weapons | Exclusion of companies with adverse social impacts as outlined above. |

significant negative impacts of investment decisions on sustainability factors relating to environmental, social and employee matters, respect for human rights, anticorruption and antibribery matters.

Principal adverse

impacts are the most

^{1.} Scope 1 & 2 emissions.

^{2.} See page 5 for details.

Indicators applicable to investments in portfolio companies.





What were the top investments of this financial product?

The list includes the investments constituting the greatest proportion of investments of the financial product during the reference period which is: 01 December 2023 -30 November 2024

| Largest investments | Sector | % Assets | Country |
|---------------------------|------------------------|----------|----------------------|
| APPLE INC | Information Technology | 5.0 | United States |
| NVIDIA CORP | Information Technology | 4.8 | United States |
| VISA INC-CLASS A SHARES | Financials | 2.9 | United States |
| GILEAD SCIENCES INC | Health Care | 2.5 | United States |
| BRISTOL-MYERS SQUIBB CO | Health Care | 2.3 | United States |
| ABBVIE INC | Health Care | 2.1 | United States |
| HOME DEPOT INC | Consumer Discretionary | 2.1 | United States |
| AUTOMATIC DATA PROCESSING | Industrials | 2.1 | United States |
| MERCK & CO. INC. | Health Care | 1.7 | United States |
| ELI LILLY & CO | Health Care | 1.6 | United States |
| DEERE & CO | Industrials | 1.6 | United States |
| AMERICAN EXPRESS CO | Financials | 1.6 | United States |
| COCA-COLA CO/THE | Consumer Staples | 1.5 | United States |
| MOODY'S CORP | Financials | 1.5 | United States |
| CATERPILLAR INC | Industrials | 1.5 | United States |

Top 15 investments based on fund weights at the end of November 2024, ranked by an investment's average weight over these dates. The table generally reflects the financial assets at fair value through profit or loss (the total investments) of the fund. Other remaining assets, such as cash and cash equivalents, are not considered in the table and are further outlined below. Holdings data is derived from the Investment Manager's Investment Book of Record.

Sectors based on GICS. GICS was developed by and is the exclusive property of MSCI and S&P Dow Jones Indices LLC, a division of S&P Global.



What was the proportion of sustainability-related investments?

What was the asset allocation?

As at 30 November 2024, the fund invested in direct holdings and 99.46% of its investments were aligned with the E/S characteristics (#1) promoted by the fund. Remaining positions were included under Other (#2) and are further outlined below.

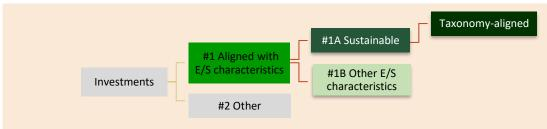
While the fund did not seek to obtain a minimum proportion of sustainable investments or EU taxonomy-aligned investments, a proportion of 0.28% of the fund's investments were EU taxonomyaligned and contributed to the environmental objective of 'climate change mitigation'.

The actual asset allocation is monitored on a regular basis to ensure that the planned asset allocation, as outlined in the Prospectus, is maintained throughout the lifecycle of the fund.



describes the share of investments in specific assets.

Asset allocation



#1 Aligned with E/S characteristics includes the investments of the financial product used to attain the environmental or social characteristics promoted by the financial product.

#2 Other includes the remaining investments of the financial product which are neither aligned with the environmental or social characteristics, nor are qualified as sustainable investments.

The category **#1 Aligned with E/S characteristics** covers:

- The sub-category #1A Sustainable covers environmentally and socially sustainable investments.
- The sub-category #1B Other E/S characteristics covers investments aligned with the environmental or social characteristics that do not qualify as sustainable investments.

Financial Year 2024 4/7



In which economic sectors were the investments made?

As at 30 November 2024, the fund was broadly diversified across a range of sectors and its exposure to companies active in the fossil fuel sector was low. This exposure can include companies with a small proportion of revenues from fossil fuel activities, such as large food retailers operating petrol stations. More details can be found in the following table:

| | All positions | itions Companies active in the fossil fuel se | | |
|------------------------|---------------|---|------------------------------------|--|
| Sector | % Assets | % Assets | Largest sub-sector | |
| Communication Services | 3.2 | _ | | |
| Consumer Discretionary | 13.7 | 2.9 | Home Improvement Retail | |
| Consumer Staples | 6.8 | 0.9 | Food Retail | |
| Energy | 0.3 | 0.3 | Oil & Gas Storage & Transportation | |
| Financials | 13.2 | _ | | |
| Health Care | 17.6 | _ | | |
| Industrials | 21.8 | 0.2 | Air Freight & Logistics | |
| Information Technology | 20.5 | _ | | |
| Materials | 2.0 | _ | | |
| Real Estate | 0.3 | _ | | |
| Utilities | 0.5 | 0.5 | Multi-Utilities | |
| Other | _ | _ | | |
| Total | 100.0 | 4.7 | Home Improvement Retail | |

^{1.} Companies with revenues from exploration, mining, extraction, production, processing, storage, refining or distribution, including transportation, storage and trade, of fossil fuels. Data was available for 100% of the positions in the fund.

Sectors based on GICS. GICS was developed by and is the exclusive property of MSCI and S&P Dow Jones Indices LLC, a division of S&P Global.



To what extent were the sustainable investments with an environmental objective aligned with the EU Taxonomy?

All sustainable investments were aligned with the EU taxonomy. The compliance of those investments with the requirements laid down in Article 3 of Regulation (EU) 2020/852 were not subject to an assurance provided by an auditor or reviewed by a third party.

Information about the degree to which the investments were EU taxonomy-aligned were not readily available from public disclosures by most portfolio companies. The Investment Manager did not obtain equivalent information directly from portfolio companies or from third party providers.

Financial Year 2024 5 / 7

The table generally reflects the *financial assets* at *fair value through profit or loss* (the *total investments*) of the fund. Other remaining assets, such as cash and cash equivalents, are not considered in the table and are further outlined below. Holdings data is derived from the Investment Manager's Investment Book of Record. Numbers may not total 100% due to rounding.



To comply with the EU Taxonomy, the criteria for fossil gas include limitations on emissions and switching to renewable power or low-carbon fuels by the end of 2035. For nuclear energy, the criteria include comprehensive safety and waste management rules.

Taxonomy-aligned activities are expressed as a share of:

- turnover reflecting the share of revenue from green activities of investee companies
- capital expenditure (CapEx) showing the green investments made by investee companies, e.g. for a transition to a green economy.
- operational expenditure (OpEx) reflecting green operational activities of investee companies.

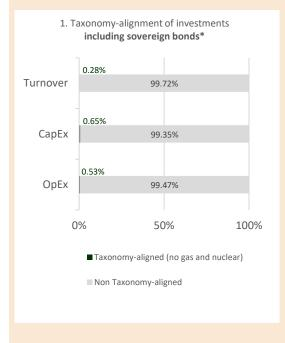
Enabling activities directly enable other activities to make a substantial contribution to an environmental objective.

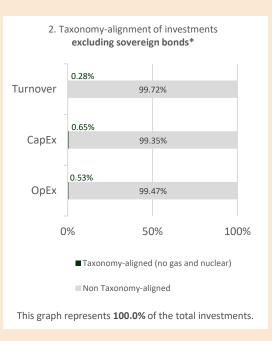
Transitional activities are activities for which low-carbon alternatives are not yet available and among others have greenhouse gas emission levels corresponding to the best performance.

Did the financial product invest in fossil gas and/or nuclear energy related activities complying with the EU Taxonomy¹?



The graphs below show in green the percentage of investments that were aligned with the EU Taxonomy. As there is no appropriate methodology to determine the taxonomy-alignment of sovereign bonds*, the first graph shows the Taxonomy alignment in relation to all the investments of the financial product including sovereign bonds, while the second graph shows the Taxonomy alignment only in relation to the investments of the financial product other than sovereign bonds.





- * For the purpose of these graphs, 'sovereign bonds' consist of all sovereign exposures.
- What was the share of investments made in transitional and enabling activities?

The fund made investments in enabling activities (0.19%).

How did the percentage of investments that were aligned with the EU Taxonomy compare with previous reference periods?

Financial Year 2024 6 / 7

¹ Fossil gas and/or nuclear related activities will only comply with the EU Taxonomy where they contribute to limiting climate change ("climate change mitigation") and do not significantly harm any EU Taxonomy objective - see explanatory note in the left hand margin. The full criteria for fossil gas and nuclear energy economic activities that comply with the EU Taxonomy are laid down in Commission Delegated Regulation (EU) 2022/1214.





What investments were included under "other", what was their purpose and were there any minimum environmental or social safeguards?

As at 30 November 2024, Other (#2) comprised remaining assets, which included *cash and cash equivalents* held for ancillary liquidity (**0.54%**). No specific environmental or social safeguards were applied to Other (#2).

The remaining assets reflect assets that were under the discretion of the Investment Manager but that were not included in the *financial assets at fair value through profit or loss* (the *total investments*) of the fund



What actions have been taken to meet the environmental and/or social characteristics during the reference period?

The investment strategy used to meet the E/S characteristics is reflected in the fund's portfolio design and is implemented on a continuous basis by the Investment Manager's Portfolio Management and Trading Group. Additionally, the Compliance Department of the Investment Manager employs controls to verify that the E/S characteristics promoted by the fund are attained on an ongoing basis.

The Investment Manager has implemented a policy to evaluate the governance practices of portfolio companies. If a company fails the good governance test, the Investment Manager will cease further investments in the company and will assess whether divestment is merited.

The Investment Manager engages with company management and board members at portfolio companies through phone calls, virtual meetings, in-person meetings, or written correspondence. The topics prioritised for engagement may vary by region and country, but in all cases, engagements are tied to the Manager's key stewardship priority areas (board structure and composition, material environmental and social risks, shareholder rights, and executive compensation). For instance, the Manager engages with companies to encourage the adoption of robust policies and procedures for managing risk (including environmental and social risk) and effective board oversight. The goal of engagement efforts is to encourage companies to improve their corporate governance in these areas, which may result in increased valuations through a combination of lower discount rates and higher cash flows.

1. The Investment Manager discusses governance matters with portfolio companies to represent client interests; however, the Investment Manager on behalf of its clients, regardless of such conversations, acquires securities solely for the purpose of investment and not with the purpose or intended effect of changing or influencing the control of any portfolio company.

Financial Year 2024 7 / 7